# Cowry Daily Market Insight 01 February 2024

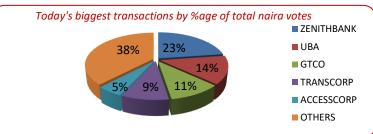
MPR: 18.75%

Dec'23 Inflation Rate: 28.92% Q3 2023 Real GDP: 2.54%

Bulls Resurface with 1.63% Gains in ASI as Investors Book N901.78 billion Profits; NIBOR Rises for All Tenor Buckets on Tight Liquidity Condition....

At the close of the trading session on Thursday, the bulls resurfaced after two days of massive bleeding on the equities market. The domestic bourse All-Share Index (ASI) rose by 1.63% to close at 102,802.25 points, even as the number of gainers (53) greatly outweighed that of losers (18). In the same manner, the market capitalization of listed equities gained a whopping sum of N901.78 billion, to reach N56.26 trillion. Hence, the year-to-date return of the index climbed to 37.48%. The major toast for investors today includes stocks such as CAVERTON, CHAMS, GTCO, VERITASKAP and NASCON with positive share price movements by 10.00%, 10.00%, 10.00%, 10.00% and 9.98%, respectively. On the flipside, DEAPCAP, CWG, RTBRISCOE, UPL and MCNICHOLS saw downward repricing as their share prices declined by -9.88%, -9.87%, -9.86%, -9.76% and -9.43%, respectively. Moving forward, performance across the sectors indicated broad based gains as all of the five sub-sector indices tracked closed in the green territory. The Banking sector led the gainers with a 7.82% increase, fueled by buy interest in the top banks such as ZENITHBANK, ACCESSCORP, UBA, GTCO and FIDELITY. The Consumer Goods sector followed suit with a substantial increase of 4.37%, particularly driven by DANGSUGAR, HONEYFLOUR, CADBURY and BUAFOODS. The Insurance, Oil/Gas and Industrial indexes posted gains of 2.18%, 0.02% and 0.35%, respectively. Meanwhile, trading on the NGX witnessed a bearish turn as the total deals and value declined by 10.06% and 45.96% to 12,851 trades and N12.16 billion, respectively. The total traded volume for the day increased by 14.93% to 861.01 million units. As the session concluded, UNIVINSURE took the spotlight as the most traded security in terms of volume with 113.76 million units changing hands in 110 deals, while ZENITHBANK led in traded value at N2.76 billion.





MARKET STATISTICS	CLOSE	PREVIOUS	TODAY'S%	YTD %
All Share Index (ASI)	102,802.25	101,154.45	1.63	37.484
Deals	12,851	14,288	(10.06)	
Volume (millions)	861.01	749.13	14.93	
Value (₩' Millions)	12,155.20	22,492.14	(45.96)	
Market Cap (₩' billions)	56,259.76	55,357.99	1.63	37.496

SECTORED INDICES	CLOSE	PREVIOUS	TODAY'S % ∆
NGX BANKING	934.73	866.93	7.82
NGX INSURANCE	399.90	391.38	2.18
NGX CONSUMER GOODS	1,454.99	1,394.05	4.37
NGX OIL/GAS	1,251.50	1,251.22	0.02
NGX IND	5,657.51	5,637.83	0.35
Source: NGX. Cowry Research			

TENOR	NIBOR as @ 01/02/2024	NIBOR as @ 31/01/2024	PPT
Overnight	21.8500	17.8800	3.97
1 Month	18.3000	15.0400	3.26
3 Months	18.3000	15.8000	2.50
6 Months	18.4500	16.1300	2.32

Source: FMDQ

TENOR	NITTY as @ 01/02/2024	NITTY as @ 31/01/2024	PPT
1Month	5.8000	3.3000	2.50
3 Months	6.9400	4.8300	2.11
6 Months	8.9800	7.6000	1.38
12 Months	14.2700	12.9600	1.31

Source: FMDQ

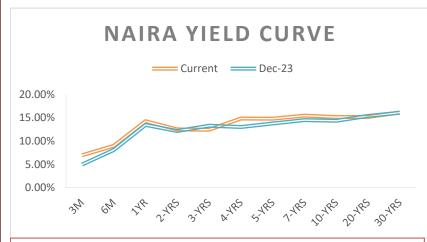
Bond Name	Maturity (Years)	Bid Price	Daily $\Delta$	Offeryield	Yield YTD PPT Δ
16.29% FGN MAR 2027	10	103.42	0.00	14.86%	0.018
12.50% FGN MAR 2035	15	86.91	0.00	14.94%	0.000
16.25% FGN APR 2037	20	105.84	0.00	15.20%	-0.002
12.98% FGN MAR 2050	30	80.67	0.00	16.15%	0.001

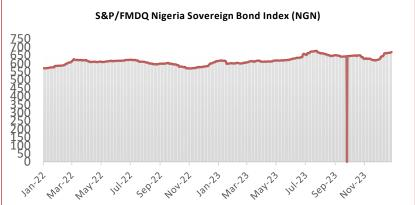
Source: FMDQ

EurobondName	Maturity (Years)	Bid Price	Daily Δ	Offer Yield	Yield YTD PPT Δ
6.50 NOV 28, 2027	10	90.14	-0.10	9.65%	0.004
7.69% FEB 23, 2038	20	78.57	-0.03	10.67%	0.005
7.62% NOV 28, 2047	30	75.54	0.06	10.42%	0.005



# Cowry Daily Market Insight 01 February 2024





USD/NGN Exchange Rate	01/02/2024	Previous	Daily %
I&E FX	₩1,461.90	₩1,455.59	0.43%
Parallel	₩1,410	₩1,515	6.93%.

Major Currencies & Commodities	01/02/2024	Daily %	Yearly %
EURUSD	1.0813	-0.03%.	-0.88%.
GBPUSD	1.265	-0.26%.	3.58%
USDZAR	18.6518	-0.12%.	9.36%
USDEGP	30.8921	0.14%	2.19%
Crude Oil, \$/bbl	76.743	1.18%	0.67%
Brent, \$/bbl	81.458	1.13%	-0.78%.
Natural Gas, \$/MMBtu	2.099	-0.06%.	-16.78%.
Coal, \$/T	116.5	-1.27%.	-52.83%.
Gold, \$/t.oz	2045.95	0.43%	7.01%
Wheat, \$/Bu	590.04	-0.88%.	-23.48%.
Palm Oil, MYR/T	3798	-1.15%.	1.25%
Cocoa, \$/T	4927	2.18%	90.82%

### **Money Market**

In the money market, NIBOR rose across the board for all maturities tracked, reflecting tight money market conditions. Notably, the Overnight NIBOR rate increased by 397 basis points, reaching 21.85% from (17.88%). Likewise, key money market rates, such as the open repo rate (OPR) and overnight lending rate (OVN) surged to conclude at 21.79% and 22.92%, respectively.

In the Nigerian Interbank Treasury Bills market, NITTY rates trended upwards across all tenor buckets. The 1-month, 3-month, 6-month and 12-month NITTY rates increased by 2.50%, 2.11%, 1.38% and 1.31%, respectively. However, the secondary market for Nigerian Treasury Bills witnessed a bullish outing as the average yield declined by 0.10% to settle at 8.85%.

#### **Bond Market**

Moving to the secondary market for FGN Bonds, trading activity was in the bearish region leading to a mild increase of 5bps in the average secondary market yield to 14.54%.

In Nigeria's sovereign Eurobonds market, bearish sentiment prevailed across the yield curve, resulting in a 3bps increase in the average yield to 10.17%.

## Foreign Exchange Market

Turning to the foreign exchange market, the Naira remained at the N1,400 mark against the US dollar to close at N1,461.90 per dollar from N1,455.59 to the dollar. Similarly, In the parallel market, the Naira continued to depreciate thus closing at N1,410 against the dollar.

## **Global Commodity Market**

In the global commodity market WTI crude futures advanced by 1.18% to \$76.74 per barrel on Thursday. Also, the Brent Crude closed higher at \$81.46 per barrel.

Source: FMDQ, Trading Economics, OilPrice.com, S&P Dow Jones, Cowry Research



# Cowry Daily Market Insight 01 February 2024

Corporate Bond Issuer	Description	Issue Date	Maturity Date (	Coupon %)	Yield (%)	Daily ∆
11.25 DANGCEM IA 30-MAY-2024	11.25 DANGCEM IA 30-MAY-2024	26-May-21	30-May-24	7.92	7.49	0.00
11.10 FLOURMILLS IIIB 27-FEB-2025	11.10 FLOURMILLS IIIB 27-FEB-2025	27-Feb-20	27-Feb-25	16.19	16.99	-0.01
13.00 LAPO MFB II 30-MAR-2025	13.00 LAPO MFB II 30-MAR-2025	30-Mar-20	30-Mar-25	13.85	14.03	-0.01
12.50 DANGCEM I 30-APR-2025	12.50 DANGCEM I 30-APR-2025	24-Apr-20	30-Apr-25	15.66	15.55	0.00
12.50 UNICAP I 28-MAY-2025	12.50 UNICAP I 28-MAY-2025	28-May-20	28-May-25	11.87	13.90	-0.02
13.50 PAPF SPV I 27-Jul-2025	13.50 PAPF SPV I 27-Jul-2025	27-Jul-22	27-Jul-25	15.03	14.60	0.00
15.75 UNION II 3-SEP-2025	15.75 UNION II 3-SEP-2025	07-Sep-18	03-Sep-25	14.38	13.90	0.00
16.25 STERLING INV. II 6-OCT-2025	16.25 STERLING INV. II 6-OCT-2025	05-Oct-18	06-Oct-25	16.72	16.21	0.00
16.50 WEMA FUNDING SPV II 12-OCT-2025	16.50 WEMA FUNDING SPV II 12-OCT- 2025	12-Oct-18	12-Oct-25	16.78	16.27	0.00
6.25 CORO MB SPV I 30-NOV-2025	6.25 CORO MB SPV I 30-NOV-2025	30-Nov-20	30-Nov-25	15.44	14.89	0.00
5.50 FLOURMILLS IV A 15-DEC-2025	5.50 FLOURMILLS IV A 15-DEC-2025	14-Dec-20	15-Dec-25	14.05	13.49	0.00
7.00 CARDINAL SPV I 30-DEC-2025	7.00 CARDINAL SPV I 30-DEC-2025	30-Dec-20	30-Dec-25	12.36	13.78	-0.01
8.50 FSDH SPV PLC IA 16-FEB-2026	8.50 FSDH SPV PLC IA 16-FEB-2026	16-Feb-21	16-Feb-26	14.09	13.59	0.00
8.00 FSDH SPV PLC IB 16-FEB-2026	8.00 FSDH SPV PLC IB 16-FEB-2026	16-Feb-21	16-Feb-26	14.09	13.59	0.00
13.00 MECURE SPV PLC I 31-MAR-2026	13.00 MECURE SPV PLC I 31-MAR-2026	31-Mar-21	31-Mar-26	15.76	15.69	0.00
14.5 FLOURMILLS I 9-MAY-2026	14.5 FLOURMILLS I 9-MAY-2026	09-May-23	09-May-26	14.48	14.03	0.00
12.50 DANGCEM IB 30-MAY-2026	12.50 DANGCEM IB 30-MAY-2026	26-May-21	30-May-26	14.15	14.19	0.00
15.50 ACCESS BANK 23-JUL-2026	15.50 ACCESS BANK 23-JUL-2026	23-Jul-19	23-Jul-26	15.95	15.43	0.00
13.50 MTNN IA 30-SEP-2026	13.50 MTNN IA 30-SEP-2026	30-Sep-22	30-Sep-26	14.19	14.90	0.00
13.50 SUNDRY SPV PLC I 15-DEC-2026	13.50 SUNDRY SPV PLC I 15-DEC-2026	15-Dec-21	15-Dec-26	14.20	13.76	0.00
14.25 EAT & GO FINANCE SPV 17-DEC-2026	14.25 EAT & GO FINANCE SPV 17-DEC- 2026	17-Dec-19	17-Dec-26	15.61	15.22	0.00
11.85 DANGCEM IIA 30-APR-2027	11.85 DANGCEM IIA 30-APR-2027	27-Apr-22	30-Apr-27	14.40	15.75	0.22
14.30 AXXELA I 20-MAY-2027	14.30 AXXELA I 20-MAY-2027	20-May-20	20-May-27	15.77	15.26	0.00
14.00 ACSP I 15-JUN-2027	14.00 ACSP I 15-JUN-2027	15-Jun-22	15-Jun-27	16.45	17.06	0.00
12.00 NOVAMBL SPV I 23-JUL-2027	12.00 NOVAMBL SPV I 23-JUL-2027	23-Jul-20	23-Jul-27	17.60	18.83	0.42
15.00 UNICAP II 14-SEP-2027	15.00 UNICAP II 14-SEP-2027	14-Sep-22	14-Sep-27	15.74	16.83	0.58
7.20 NMRC III 2-NOV-2027	7.20 NMRC III 2-NOV-2027	02-Nov-20	02-Nov-27	16.54	15.99	0.00
16.00 VIATHAN (GTD) 14-DEC-2027	16.00 VIATHAN (GTD) 14-DEC-2027	15-Dec-17	14-Dec-27	14.12	14.17	0.00

www.cowryasset.com



Date	eia (%)	Daily ∆
6.25 FLOURMILLS IV B 14-DEC-2027 6.25 FLOURMILLS IV B 14-DEC-2027 14-Dec-20 14-Dec-27 15.63 1	16.49	0.88
7.50 BUACEM I 30-DEC-2027 7.50 BUACEM I 30-DEC-2027 30-Dec-20 30-Dec-27 14.13 1	13.83	0.00
17.00 ARAD I 13-JAN-2028 17.00 ARAD I 13-JAN-2028 13-Jan-23 13-Jan-28 17.00 1	15.22	0.00
13.00 MTN COM PLC I 5-MAY-2028 13.00 MTN COM PLC I 5-MAY-2028 05-May-21 05-May-28 14.23 1	15.83	0.78
13.50 DANGCEM IC 30-MAY-2028 13.50 DANGCEM IC 30-MAY-2028 26-May-21 30-May-28 15.32 1	15.98	0.80
15.50 C&I LEASING II 3-JUN-2028 15.50 C&I LEASING II 3-JUN-2028 03-Jun-21 03-Jun-28 15.79 1	16.36	0.00
14.50 CERPAC-SPV III 15-JUL-2028 14.50 CERPAC-SPV III 15-JUL-2028 10-Sep-21 15-Jul-28 16.54 1	17.66	0.00
16.00 SUNDRY SPV PLC II 23-OCT-2028 16.00 SUNDRY SPV PLC II 23-OCT-2028 23-Oct-23 23-Oct-28 16.00 1	15.86	0.16
13.30 ARDOVA PLC IA 12-NOV-2028 13.30 ARDOVA PLC IA 12-NOV-2028 12-Nov-21 12-Nov-28 14.66 1	15.12	0.00
13.25 EAT & GO FINANCE SPV 8-MAR-2029 13.25 EAT & GO FINANCE SPV 8-MAR-2029 08-Mar-22 08-Mar-29 16.43 1	17.79	0.10
12.85 PRESCO PLC 5-APR-2029 12.85 PRESCO PLC 5-APR-2029 05-Apr-22 05-Apr-29 15.48 1	16.74	0.38
12.35 DANGCEM IIB 30-APR-2029 12.35 DANGCEM IIB 30-APR-2029 27-Apr-22 30-Apr-29 15.91 1	16.50	0.11
16.20 UNION III 27-JUN-2029 16.20 UNION III 27-JUN-2029 27-Jun-19 27-Jun-29 18.16 1	18.75	0.04
12.75 DANGIFP IA 19-JUL-2029 12.75 DANGIFP IA 19-JUL-2029 19-Jul-22 19-Jul-29 16.67 1	17.26	0.01
14.50 GERP   28-JUL-2029	17.64	0.21
14.90 NMRC   29-Jul-2030 14.90 NMRC   29-Jul-2030 29-Jul-15 29-Jul-30 14.86 1	15.82	0.83
10.00 TSL SPV I (GTD) 6-OCT-2030 10.00 TSL SPV I (GTD) 6-OCT-2030 06-Oct-20 06-Oct-30 15.96 1	17.48	0.44
6.25 FBNQ MB SPV II 16-DEC-2030 6.25 FBNQ MB SPV II 16-DEC-2030 16-Dec-20 15-96 1	16.05	0.00
8.50 FIDELITY I 7-JAN-2031 8.50 FIDELITY I 7-JAN-2031 07-Jan-21 07-Jan-31 15.97 1	16.04	0.00
17.00 PRIMERO BRT-SPV 27-OCT-2031 17.00 PRIMERO BRT-SPV 27-OCT-2031 24-May-19 27-Oct-31 17.80 1	17.58	0.00
12.75 MTN COM PLC II 4-NOV-2031 12.75 MTN COM PLC II 4-NOV-2031 04-Nov-21 04-Nov-31 15.96 1	16.06	0.00
13.65 ARDOVA PLC IB 12-NOV-2031 13.65 ARDOVA PLC IB 12-NOV-2031 12-Nov-21 12-Nov-31 15.62 1	16.56	1.00
13.00 GPC SPV PLC (GTD) 23-NOV-2031 13.00 GPC SPV PLC (GTD) 23-NOV-2031 23-Nov-21 23-Nov-31 15.53 1	16.19	0.48
13.25 PAT SPV PLC (GTD) 2-FEB-2032 13.25 PAT SPV PLC (GTD) 2-FEB-2032 02-Feb-32 15.91 1	16.58	0.29
13.00 DANGCEM IIC 30-APR-2032 13.00 DANGCEM IIC 30-APR-2032 27-Apr-22 30-Apr-32 16.61 1	16.22	0.00
13.00 DANGCEM IIC 30-APR-2032 13.00 DANGCEM IIC 30-APR-2032 19-Jul-22 19-Jul-32 16.78 1	16.37	0.00
14.50 MTNN IB 30-SEP-2032 14.50 MTNN IB 30-SEP-2032 30-Sep-22 30-Sep-32 16.04 1	15.60	0.00
13.50 DANGIFP IB 19-JUL-2032 13.50 DANGIFP IB 19-JUL-2032 19-Jul-22 19-Jul-32 17.02 1	16.55	0.00
13.80 NMRC II 15-MAR-2033 13.80 NMRC II 15-MAR-2033 21-May-18 15-Mar-33 15.84 1	16.36	0.00
15.15 GEL UTILITY-SPV (GTD) 28-AUG-2034 15.15 GEL UTILITY-SPV (GTD) 28-AUG-2034 28-Aug-19 28-Aug-34 16.52 1	16.63	0.00
13.25 LFZC II 16-MAR-2042 13.25 LFZC II 16-MAR-2042 10-May-22 16-Mar-42 16.40 1	16.18	0.00
16.00 FCMB I (PERP) 16.00 FCMB I (PERP) 16-Feb-23 - 16.32 1	16.27	0.00
15.25 LFZC III 29-MAR-2043 15.25 LFZC III 29-MAR-2043 29-Mar-23 29-Mar-43 16.46 1	16.98	0.83

www.cowryasset.com



www.cowryasset.com